1. Fatima Zohra Aroua¹, 2. Ahmed Salhi¹, 3. Chiva Mayouf², 4. Djemai Naimi¹

^{1,} Electrical department LGEB Laboratory, University of Biskra, BP 145, Biskra 07000, Algeria
^{2,} University of Nouakchott, BP, 888, Mauritania
ORCID: 0009-0006-5744-902X; 0009-0005-4888-8365; 0009-0000-3928-0941; 0000-0002-5728-488X

doi:10.15199/48.2024.07.55

A Novel Nature-Inspired Meta-heuristic Algorithm for Solving the Economic and Environmental Dispatch Problems in Power System

Abstract. In this paper, a novel nature-based meta-heuristic technique, named cheetah optimizer (CO) algorithm is suggested to solve the Optimal Power Flow (OPF) problem in electric power systems. The optimization method is inspired by the hunting behavior of cheetahs in the wild. The investigation process for optimal global solutions is based on three principal prey-hunting strategies, namely search, sit-and-wait, and attack. The presented technique is applied to solve two famous OPF problems, which are Economic and Environmental Dispatch (EED) by reducing total fuel cost and total gas emission level, respectively. The proposed approach was employed in the case of the IEEE 30-bus test system. The effectiveness of the CO method is justified based on a comparison report of its simulation results with those of other optimization algorithms recently developed in the literature.

Streszczenie. W artykule zaproponowano nowatorską meta-heurystyczną technikę opartą na naturze, nazwaną algorytmem optymalizatora geparda (CO), do rozwiązywania problemu optymalnego przepływu mocy (OPF) w systemach elektroenergetycznych. Metoda optymalizacji jest inspirowana zachowaniami towieckimi gepardów na wolności. Proces poszukiwania optymalnych rozwiązań globalnych opiera się na trzech głównych strategiach polowania na ofiary, a mianowicie poszukiwaniu, siedzeniu i czekaniu oraz ataku. Zaprezentowana technika jest stosowana do rozwiązywania dwóch znanych problemów OPF, którymi są dyspozycja ekonomiczna i środowiskowa (EED) poprzez zmniejszenie całkowitego kosztu paliwa i całkowitego poziomu emisji gazów. Proponowane podejście zostało zastosowane w przypadku systemu testowego IEEE 30-bus. Skuteczność metody CO jest uzasadniona na podstawie raportu porównawczego jej wyników symulacji z wynikami innych algorytmów optymalizacyjnych opracowanych ostatnio w literaturze. (Nowatorski, inspirowany naturą algorytm metaheurystyczny do rozwiązywania problemów ekonomicznych i środowiskowych w systemie elektroenergetycznym)

Keywords: Cheetah optimizer algorithm, Prey-hunting strategies, Economic dispatch, Environmental dispatch, Electric power system, **Słowa kluczowe:** algorytm optymalizatora Cheetah, dyspozycja ekonomiczna, dyspozycja środowiskowa, system elektroenergetyczny.

Introduction

The optimal power flow (OPF) is considered the most important problem for energy system managers. This is used in many applications as an indispensable and efficient tool for optimal network planning and operation by tuning predetermined control parameters. The principal objective of solving the OPF problem is satisfying at the same time all the network constraints (equality and inequality)[1], [2]with the reduction in a specified non-linear objective function, such as the total cost of electricity generation and the total emission of pollutant gases by the thermal power plant[3]. The OPF problem was first proposed by Carpentier in 1962 and further elaborated by Dommel and Tinny[4], [5]. Several classical methods have been applied to solve the OPF problem, such as nonlinear and quadratic programming (NLP, QP)[6], Newton, linear programming and interior point methods (NM,LP,IPM) [7]. Nevertheless, the majority of these methods can not ensure convergence towards the global optimum and æoften blocked in the local optimality. In order to avoid the disadvantages of traditional techniques, a number of meta-heuristic optimization algorithms have been used effectively applied in the past years to solve the OPF problem. They are inspired by different natural phenomena, physical effects, mathematical laws or animal behavior[8] such as Symbiotic Organisms Search (SOS)[9], Shuffled Frog Leaping Algorithm (SFLA) [10]. Sine-Cosine Algorithm (SCA)[11], Slap Swarm Optimization (SSO)[12], Harris Hawks Optimization (HHO)[13], Moth Algorithm (MSA) [14], Swarm Grasshopper

Optimization Algorithm (GOA)[15], Firefly Algorithm (FFA)[16], Turbulent Flow of a Water Optimizer (TFWO)[17], Adaptive Gaussian Teaching Learning Based Optimization (AGTLBO) [18], Slime Mould Algorithm(SMA)[19], Novel Bat Algorithm (NBA)[20], Bisection Method (BM)[21] and others. The increase in the

diversity of meta-heuristic methods over the past decade is attested by the statement of the no-free-lunch optimization theorem [22], which claims that no one meta-heuristic technique can effectively resolve all optimization problems better than the others. As a result, the experts in this area are always searching for new and better approaches to solve OPF problems.

A new meta-heuristic optimization technique called the Optimizer (CO), proposed in 2022 Mohammad Amin Akbari et al[8], was inspired by the hunting behaviour of cheetahs in nature. This algorithm (CO) is based on three principal prey-hunting strategies, searching, sitting-and-waiting, and attacking. The possibility of leaving the prey and returning home during the chase is included in the hunting process. The approach has been verified with a series of optimization experiments on 14 benchmark functions and complex engineering problems [8]. In this paper, we present a new population-based metaheuristic algorithm, called the Cheetah Optimizer (CO) algorithm, inspired by the hunting behavior of cheetahs in nature, proposed to solve the Economic and Environmental Dispatch (EED) problems. The performance of the CO algorithm avoids any local optima in the OPF solution and ensures a balance between the exploration and exploitation phases. Based on the results obtained from simulations using the IEEE 30-bus test system, demonstrate the efficiency of the CO algorithm compared to other optimization techniques described in the literature. The rest of this work is arranged as follows: Section II describes the mathematical formulation of the OPFproblem, while Section III explains the CO method. In Section IV, the simulation results are discussed and compared with other existing techniques in the literature. Finally, Section V ends with a conclusion.

Optimal Power Flow Problem Formulation Problem

The goal of solving the OPF problem is to obtain the optimal values of decision parameters that provide the minimum value objective function while satisfying all operating constraints[23]. The basic formulation of the OPF problem is given as:

$$\begin{array}{ll} \text{(1)} & \left\{ \begin{array}{ll} \text{Minimise} : & f(x,u) \\ \text{Subject to} : & g_j(x,u) = 0 & j = 1,...,r \\ & h_j(x,u) \leq 0 & j = 1,...,z \end{array} \right. \\ \end{array}$$

Where, f(x, u), g_i (x, u), and h_i (x, u) are respectively, the objective function to be minimized, Equality constraints and Inequality constraints.

State and Control Variables

The vectors of the state and control variables (x,u) of the electrical system can be defined as:

$$\textbf{(4)} \quad \textbf{x} = \left[P_{G_{1}} V_{L_{1}}, \ldots, V_{L_{N_{L}}} Q_{G_{1}}, \ldots, Q_{G_{N_{G}}}, S_{l_{1}}, \ldots, S_{l_{nl}} \right]'$$

The variables P_{G1} , V_{Li} , Q_{Gi} and S_{li} represent the active power generated by the slack bus, the voltage magnitude of the load buses, the reactive power produced by the generators and the apparent power flow in the transmission lines. N_L, N_G and nl denote the number of load buses, generator buses and transmission lines, respectively.

$$\textbf{(5)} \quad \textbf{u} = \left[P_{G_2} \dots P_{G_{N_G}}, V_{G_1} \dots V_{G_{N_G}}, Q_{C_1}, \dots Q_{C_{N_C}}, T_1, \dots T_{N_T} \right]'$$

Where P_{Gi}, V_{Gi}, Q_{Ci} and T_i are generated active power from generators, Voltage magnitude in i-th generator bus, the power injected via the i-th VAR shunt compensator and transformer tap settings. N_{C} and N_{T} denote the number of shunt compensators and regulating transformers. respectively.

Optimal power flow constraints **Equality Constraints**

These constraints are formulated by power flow equations to reflect the balance between generation and load powers (for both active and reactive powers) as given below[9], [18]:

(6)
$$P_{Gi}-P_{Di}-V_{i}\sum_{j=1}^{N_{B}}V_{j}\big[G_{ij}\cos\delta_{ij}+B_{ij}\sin\delta_{ij}\big]=0$$

(7)
$$Q_{Gi}-Q_{Di}-V_i\sum_{j=1}^{N_B}V_j\big[G_{ij}\sin\delta_{ij}+B_{ij}\cos\delta_{ij}\big]=0$$

Here, N_B , G_{ij} and B_{ij} represent the number of buses, the conductance and the susceptibility of the transmission line between buses (i) and (j). PDi, QDi and Vi are the active, reactive power demands and the voltage magnitudes of the i-th bus, respectively.

Inequality Constraints

The OPF inequalities represent the operating limits of power system devices as shown below[1]:

Generation constraints:

(8)
$$V_{Gi,min} \le V_{Gi} \le V_{Gi,max}$$
, $i = 1,2,...,N_G$

(9)
$$P_{Gi,min} \le P_{Gi} \le P_{Gi,max}$$
, $i = 1,2,...,N_G$

(10)
$$Q_{Gi,min} \leq Q_{Gi} \leq Q_{Gi,max}$$
 , $\,i=1,2,...\,,N_G$

Transformer constraints:

$$(11) \quad T_{i,min} \leq T_i \leq T_{i,max}, \qquad i = 1,2,...,N_T$$

(12)
$$P_{Si.min} \le P_{Si} \le P_{Si.max}$$
, $i = 1, 2, ..., N_{phase}$

Where Psi represents a phase shifter.

VAR sources constraints:

(13)
$$Q_{Ci,min} \leq \mathbf{Q}_{Ci} \leq Q_{Ci,max}$$
, $i = 1,2,...,N_C$

Security constraints:

(14)
$$V_{Li,min} \leq V_{Li} \leq V_{Li,max}$$
, $i = 1,2,...,N_L$

(15)
$$S_{li,min} \leq S_{li} \leq S_{li,max}$$
, $i = 1,2,...,n_l$

Objective function of EED Problem Quadratic total fuel cost function

The total fuel cost quadratic function for each power plant can be expressed as follows [20], [21]:

can be expressed as follows [20], [21]:
$$\mathbf{F_C} = \sum_{i=1}^{N_G} a_i + b_i P_{Gi} + c_i P_{Gi}^2$$
 Total gas emission function

Total gas emission function

The Kyoto Protocol is an international agreement signed in 1997 to reduce greenhouse gas emissions [25]. The types of gases are defined by emission function as follows[3], [13]:

(17)
$$\mathbf{F_{Em}} = \sum_{i=1}^{N_G} \alpha_i + \beta_i P_{Gi} + \lambda_i P_{Gi}^2 + \xi_i e^{(\theta_i P_{Gi})}$$

Cheetah Optimizer Algorithm

This section presents the principles of the CO optimization technique for solving complex optimization problems, described in the following subsections:

Source of inspiration

The cheetah (Acinonyx jubatus) is one of the most recognizable cats in the world, native to Africa and central Iran. It is known for its speed due to its streamlined and very flexible body and its long legs. It is the land animal capable of running at speeds of up to 120 km per hour. The cheetah starts its hunt from a high place where it can observe the environment or settles in the grassland without being seen. It moves slowly towards its prey (gazelles, zebras, lemmings..., etc.) keeping a minimum distance (60-70 meters). The chase takes about half a minute with an average distance of 173 m. In this way, the cheetah trips its prey and bites its throat. But if the chase lasts too long, the cheetah gives up, as its failure rate is high. Thus, biological studies show that the cheetah's flexibility allows it to turn immediately from one side to the other, its long tail acting as a balance or counterweight and the flexibility of its spine permits it to "fly" between jumps when pursuing prey [8], [26]. Figure 1 shows the hunting behaviour of the cheetah.



Fig 1: Cheetah hunting behavior

Mathematical model of CO

The CO algorithm is based on an intelligent exploitation of hunting strategies, as shown in Figure 2, during the hunting phases (iterations). Each prey is a place of a decision variable corresponding to the best solution, and the cheetah situations constitute a population. The pseudocode [8] of the CO algorithm for solving the OPF problem is given in Figure 3.

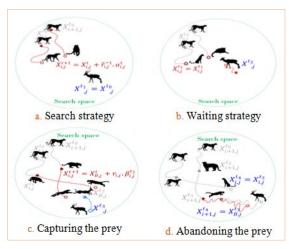


Fig 2: Schematic representation of CO hunting strategies

In this section, we present the mathematical model for each hunting strategy as below:

Search strategy

The cheetah must examine its territory (search area) or environs, looking for its prey; it uses one of two modes: the scanning mode (sitting or standing) is preferred when prey are numerous on the plains, while the active mode is favored when prey are dispersed and active. This strategy is illustrated in Figure 2. The following random search equation to update the new position of cheetah *i* based on its current position is proposed, as below:

(18)
$$X_{i,j}^{t+1} = X_{i,j}^t + \hat{r}_{i,j}^{-1}. \alpha_{i,j}^t$$

Where, $\alpha_{i,j}^t = 0.001 \times t/T$

Waiting strategy (sit and wait)

After detecting a prey in an unsuitable situation, the cheetah sits and waits for the prey to approach its side; if not, it will choose a better situation. This strategy is illustrated in Figure 2b. This is expressed mathematically as follows:

(19)
$$X_{i,i}^{t+1} = X_{i,i}^{t}$$

Attack strategy

The two basic steps of this strategy are:

- Rushing: The cheetah, which decided to attack, accelerates its speed to catch its prey, as shown in Figure 2c
- Capturing : Cheetah attack and capture their prey quickly using both their speed and agility, as shown in Figure 2d.

This mode is defined mathematically as follows:

(20)
$$X_{i,j}^{t+1} = X_{B,j}^t + \check{r}_{i,j}.\beta_{i,j}^t$$

(21) Where,
$$\dot{r}_{i,j} = |r_{i,j}|^{exp\binom{r_{i,j}}{2}} \sin(2\pi r_{i,j})$$

Abandoning the prey

This strategy has two steps:

- Impossibility of hunting prey: If it is unable to hunt a prey for a certain period, the cheetah may move on to the last available prey.
- Unsuccessful hunt for prey: If the hunt is unsuccessful, the cheetah must change location or return home.

Results and simulation

In this research, the novel CO algorithm is implemented in the power system optimization. It has been tried on the standard IEEE 30-bus electrical system as shown in Figure 4 to solve two different cases (fuel cost and gas emission level) of OPF problems. The data for buses and lines of this network are obtained from[27], and the total power demand is 2834 MW + j 1262 MVAR. Table 1 defines the parameters of the CO algorithm. The coefficients representing the gas emission for each generator are found in [15]; while the fuel cost coefficients concerning the quadratic fuel cost function are taken from[24]. Table 2 gives the simulation results for two cases of objective functions with optimal control values obtained by the CO method. Figure 5 illustrates the smooth convergence curves for both objective functions

determined by the CO algorithm. The voltage levels for each bus are depicted in Figure 6. The simulation work was performed by my Dell personal computer, characterized by an Intel ® Core(TM) i5 -5200U @2.20 GHZ 2.19 GHZ / RAM=4.00 GB. The proposed work was also executed by MATLAB (2018) software.

```
Define the problem data, dimension (D), and the initial population size (n)
1:
2:
       Generate the initial population of cheetahs X_i (i = 1, 2, ..., n) and evaluate the fitness of each cheetah
3:
       Initialize the population's home, leader, and prey solutions
4:
       t \leftarrow 0
5:
       MaxIt ←desired maximum number of iterations
6:
7:
       T \leftarrow 60 \times [D/10]
8:
       while it \leq MaxIt do
9:
          Select m (2 \le m \le n) members of cheetahs randomly
10:
          for each member i \in m do
11:
          Define the neighbor agent of member i
              for each arbitrary arrangement j \in \{1, 2, ..., D\}do
12:
13:
                 Calculate \hat{r}, \check{r}, \alpha, \beta, and H
14:
                 r_2, r_3 \leftarrow random numbers are chosen uniformly from 0 to 1
15:
                 If r_2 \le r_3 then
                     r_4 \leftarrow a random number is chosen uniformly from 0 to 3
16:
                     if H \ge r_4 then
17:
```

```
18:
                       Calculate the new position of member i in arrangement j using Equation (1) // Search
19:
                   Else
20:
                       Calculate the new position of member i in arrangement j using Equation (3) // Attack
21:
                   End
22:
                Else
23:
                   Calculate the new position of member i in arrangement j using Equation (2) // Sit-and-wait
24:
                End
25:
             End
26:
             Update the solutions of member i and the leader
27:
28:
          t \leftarrow t + 1
29:
         if t > rand \times T and the leader position doesn't change for a time, then // Leave the prey and go back home
30:
             Implement the leave the prey and go back home strategy and change the leader position
31:
             Substitute the position of member i by the prey position
32:
             t \leftarrow 0
         End
33:
34:
         it \leftarrow it + 1
35:
         Update the prey (global best) solution
36:
       End
```

Fig 3: Pseudo-code of CO algorithm

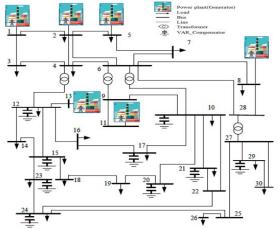


Fig 4: Single-line diagram of the IEEE 30-bus system

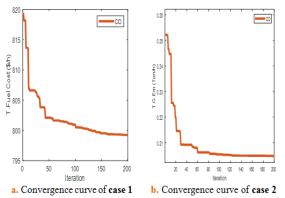


Fig 5: Convergence curves for the objective function OPF (IEEE 30-bus power system)

Table 1. Characteristics of CO algorithm

Parameters	IEEE 30-Bus Power Systems
Population Size	n = 180
Number of search agents in a group	N = 60
Optimization problem dimension	D=25
Number of iterations	MaxIt = 200
Random numbers $\mathbf{r_1}$; $\mathbf{r_2}$ and $\mathbf{r_3}$	[0 1]
Random number r₄	[0 3]
Random value ($H \ge r_4$)	$H = e^{2(1-t/T)}(2_{r1} - 1)$
Runtime	T=1

Table 2. Results of OPF problem using CO algorithm for IEEE 30bus power system

Variables	us power system Variables Min F_C F_{Em} Max					
variables	IVIIII	<i>F_C</i> (\$/h)	F_{Em} (Ton/h)	IVIAX		
		(φ/11)	(1011/11)			
P _{G1 (MW)}	50	177.8954	63.5276	200		
P _{G2 (MW)}	20	48.8346	68.0945	200		
P _{G5 (MW)}	15	21.4940	49.9810	80		
P _{G8 (MW)}	10	20.1971	34.9725	35		
P _{G11(MW)}	10	11.6197	29.9885	35		
P _{G13(MW)}	12	12.0982	39.9886	40		
$V_{G1\ (p.u)}$	0.95	1.0998	1.0823	1.1		
$V_{G2 (p.u)}$	0.95	1.0844	1.0778	1.1		
$V_{G5 (p.u)}$	0.95	1.0569	1.0575	1.1		
$V_{G8\ (p.u)}$	0.95	1.0648	1.0692	1.1		
$V_{G11(p.u)}$	0.95	1.0940	1.0993	1.1		
V _{G13(p.u)}	0.95	1.0997	1.0898	1.1		
T _{11 (6-9)}	0.90	0.9929	1.0154	1.1		
T _{12 (6-10)}	0.90	1.0144	0.9532	1.1		
T _{15 (4-12)}	0.90	1.0368	1.0414	1.1		
T ₃₆₍₂₈₋₂₇₎	0.90	0.9855	0.9803	1.1		
Q _{C10(Mvar)}	0	4.6514	2.1927	5		
Q _{C12(Mvar)}	0	4.6444	3.0641	5		
Q _{C15(Mvar)}	0	2.4769	2.9766	5		
Q _{C17(Mvar)}	0	3.5630	3.4805	5		
Q _{C20(Mvar)}	0	4.5532	3.0902	5		
Q _{C21(Mvar)}	0	4.8564	1.8984	5		
Q _{C23(Mvar)}	0	2.7587	4.0793	5		
Q _{C24(Mvar)}	0	4.5202	4.9294	5		
Q _{C29(Mvar)}	0	2.6850	1.0975	5		
F_C (\$/h)	-	799.2601	944.8645	-		
F_{Em} Ton/h)	-	0.3684	0.2048	-		
$F_{Plosses}(MW)$	-	8.7389	3.1527	-		
F_{VD} (p.u)	-	1.3308	1.2861	-		
F_{Lmax} (p.u)	-	0.1233	0.1260	-		

Case 1: Fuel cost reduction

The first case is intended to reduce the total cost of the fuel quadratic function for electricity production, expressed by equation (16). The simulation results, presented in Table 2, demonstrate that the fuel cost obtained by the CO method is equal to **799.2601** (\$/h) which is much lower than the other optimization approaches, quoted in Table 3.

Case 2: Gas emission level reduction

For the second case, the objective function defined by equation (17) is applied to reduce the gas emission level. The simulation results detailed in Table 2 indicate that the optimal level of gas emission using the CO algorithm is 0.2048 (ton/h), which achieves a lower level of gas emission compared to the other optimization methods mentioned in Table 4.

Table 3. Comparison of CO algorithm with other methods for Case 1

Algorithms	Ref.	F _C (\$/h)	F_E (Ton/h)
DA	[16]	802.3183	-
MODA	[3]	802.3169	-
MSA	[16]	802.2238	0.370
FFA	[16]	802.1309	
MFO	[13]	801.960	1.274
NBA	[20]	801.8442	-
GWO	[13]	801.844	1.280
WOA	[13]	801.840	1.270
ННО	[13]	801.829	1.263
SFLA	[10]	801.8280	-
sos	[9]	801.57	-
PSO	[12]	801.23	0.369
GOA	[15]	800.9728	0.3614
TLBO	[18]	800.674	0.3668
AGTLBO	[18]	800.4811	0.3662
ISSA	[2]	800.4752	-
ESCA	[11]	800.2198	0.36593
MALO	[1]	799.7031	-
BM	[21]	799.4450	-
SSO	[12]	799.41	0.368
СО	/	799.2601	0.3684

Table 4. Comparison of CO algorithm with otherOther methods for Case 2

e 2			
Algorithms	Ref.	F_C (\$/h)	F_E (Ton/h)
EMSA	[14]	833.9779	0.3293
MSA	[14]	834.1532	0.3286
GWO	[13]	951.13	0.296
SSA	[13]	950. 93	0.2950
MF	[13]	950. 93	0.2950
WOA	[13]	950. 82	0.2950
HHO	[13]	950. 98	0.2850
SMA	[19]	936. 116	0.2175
TFWO	[17]	943. 546	0.205
PSO	[12]	948. 47	0.205
SSO	[12]	944. 72	0.205
СО	/	944.8645	0.2048

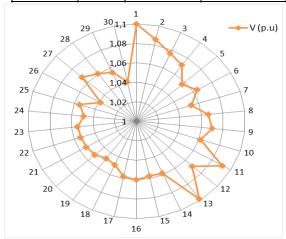


Fig 6: Voltage profile values of the IEEE30-bus test system for Case 1

Main advantages of CO method

• The evolution of random solutions in an iterative procedure of the algorithm CO; ensures a good compromise between the exploration (helps the algorithm to perform a global search) and exploitation (helps the algorithm to perform local searches around the region defined by the first phase). Thus, the strategies of the hunting process create a good balance between the exploration and exploitation phases and prevent premature

convergence or avoidance of local solutions in the different optimization problems. The comparison report presented in Tables 3 and 4, confirms the CO algorithm's ability to reach the best possible solutions through its smooth convergence curves, as illustrated in Figure 5.

- The values of the control and state variables obtained by the CO method have been verified and are bounded by equality and inequality limits, including safety constraints, which are within their permissible range, as shown in Table 2
- The voltage profile in Case 1 for each bus (IEEE 30 bus test system) is within acceptable limits as demonstrated in Figure 6.

Conclusion

This paper proposes a new nature-inspired optimization algorithm, Cheetah Optimizer (CO), to solve the OPF problem, considering two different cases of OPF objective function. The performance of the CO algorithm is verified via the IEEE30-bus test system. The simulation results under the MATLAB environment prove the robustness and effectiveness of the proposed CO method in solving the OPF problem more than other well-known meta-heuristic techniques mentioned in the recent literature. It can be clearly stated that the new CO method reduces in two cases the objective function more efficiently than the other methods used in the comparison.

Authors

Fatima Zohra Aroua * is a PhD student in Mohamed Kaider University of Biskra, Algeria department of Electrical Engineering mail: zohra.aroua@univ-biskra.dz

Ahmed Salhi * is an Associate Professor at Mohamed Kaider University of Biskra , Algeria department of Electrical Engineering mail : a.salhi@univ-biskra.dz

Chiva Mayouf * is a PhD student in University of Nouakchott, BP, 888, Mauritania mail: mayoufchiva89@gmail.com

Djemai Naimi * is an Associate Professor at Mohamed Kaider

University of Biskra , Algeria department of Electrical Engineering
mail: d.naimi@univ-biskra.dz

REFERENCES

- [1] Ramavath, Dhakesh, and Manisha Sharma. "Optimal Power Flow Using Modified ALO." 2020 International Conference on Renewable Energy Integration into Smart Grids: A Multidisciplinary Approach to Technology Modelling and Simulation (ICREISG). IEEE, 2020.
- [2] Abd El-sattar, Salma, et al. "An improved version of salp swarm algorithm for solving optimal power flow problem." Soft Computing 25 (2021): 4027-4052.
- [3] Ouafa, Herbadji, Slimani Linda, and Bouktir Tarek. "Multi-objective optimal power flow considering the fuel cost, emission, voltage deviation and power losses using Multi-Objective Dragonfly algorithm." Proceedings of the International Conference on Recent Advances in Electrical Systems, Hammamet, Tunusia. 2017.
- [4] Carpentier, J. L. "Optimal power flows: uses, methods and developments." IFAC Proceedings Volumes 18.7 (1985): 11-21.
- [5] Dommel, Hermann W., and William F. Tinney. "Optimal power flow solutions." IEEE Transactions on power apparatus and systems 10 (1968): 1866-1876.
- [6] Momoh, James A., Rambabu Adapa, and M. E. El-Hawary. "A review of selected optimal power flow literature to 1993. I. Nonlinear and quadratic programming approaches." IEEE transactions on power systems 14.1 (1999): 96-104.
- [7] Momoh, James A., M. E. El-Hawary, and Ramababu Adapa. "A review of selected optimal power flow literature to 1993. II. Newton, linear programming and interior point methods." IEEE transactions on power systems 14.1 (1999): 105-111.
- [8] Akbari, Mohammad Amin, et al. "The cheetah optimizer: A nature-inspired metaheuristic algorithm for large-scale optimization problems." Scientific Reports 12.1 (2022): 10953.

- [9] Duman, Serhat. "Symbiotic organisms search algorithm for optimal power flow problem based on valve-point effect and prohibited zones." Neural Computing and Applications 28 (2017): 3571-3585.
- [10] Khamees, Amr K., et al. "Solution of optimal power flow using evolutionary-based algorithms." International Journal of Engineering, Science and Technology 9.1 (2017): 55-68.
- [11]Messaoudi, Abdelmoumene, and Mohamed Belkacemi. "Optimal Power Flow Solution using Efficient Sine Cosine Optimization Algorithm." International Journal of Intelligent Systems and Applications 12.2 (2020): 34.
- [12] El Sehiemy, Ragab A., et al. "A novel multi-objective hybrid particle swarm and salp optimization algorithm for technicaleconomical-environmental operation in power systems." Energy 193 (2020): 116817.
- [13] Islam, Mohammad Zohrul, et al. "A Harris Hawks optimization based single-and multi-objective optimal power flow considering environmental emission." Sustainability 12.13 (2020): 5248.
- [14] Bentouati, Bachir, et al. "An enhanced moth-swarm algorithm for efficient energy management based multi dimensions OPF problem." Journal of Ambient Intelligence and Humanized Computing 12 (2021): 9499-9519.
- [15] Alhejji, Ayman, et al. "Optimal power flow solution with an embedded center-node unified power flow controller using an adaptive grasshopper optimization algorithm." IEEE Access 8 (2020): 119020-119037.
- [16] Vijaya Bhaskar, K. "Modern swarm intelligence based algorithms for solving optimal power flow problem in a regulated power system framework." Turkish Journal of Computer and Mathematics Education (TURCOMAT) 12.2 (2021): 1786-1793.
- [17] Sarhan, Shahenda, et al. "Turbulent flow of water-based optimization for solving multi-objective technical and economic aspects of optimal power flow problems." Mathematics 10.12 (2022): 2106.

- [18] Alanazi, Abdulaziz, et al. "Determining Optimal Power Flow Solutions Using New Adaptive Gaussian TLBO Method." Applied Sciences 12.16 (2022): 7959.
- [19] Al-Kaabi, Murtadha, Virgil Dumbrava, and Mircea Eremia. "A Slime Mould Algorithm Programming for Solving Single and Multi-Objective Optimal Power Flow Problems with Pareto Front Approach: A Case Study of the Iraqi Super Grid High Voltage." Energies 15.20 (2022): 7473.
- [20] Hardiansyah, Hardiansyah. "A novel bat algorithm for solving optimal power flow problem." Engineering Review: Međunarodni časopis namijenjen publiciranju originalnih istraživanja s aspekta analize konstrukcija, materijala i novih tehnologija u području strojarstva, brodogradnje, temeljnih tehničkih znanosti, elektrotehnike, računarstva i građevinarstva 41.2 (2021): 41-53.
- [21] Reddy, S. Surender, and P. R. Bijwe. "An efficient optimal power flow using bisection method." Electrical Engineering 100 (2018): 2217-2229.
- [22] Wolpert, David H., and William G. Macready. "No free lunch theorems for optimization." IEEE transactions on evolutionary computation 1.1 (1997): 67-82.
- [23] Salhi, Ahmed, Djemai Naimi, and Tarek Bouktir. "Fuzzy multiobjective optimal power flow using genetic algorithms applied to algerian electrical network." Advances in Electrical and Electronic Engineering 11.6 (2013): 443-454.
- [24] Salhi, Ahmed, Djemai Naimi, and Tarek Bouktir. "Optimal power flow resolution using artificial bee colony algorithm based grenade explosion method." Journal of Electrical Systems 12.4 (2016): 734-756.
- [25] Unies, Nations. "Protocole de Kyoto la convention-cadre des Nations Unies sur les changements climatiques." Kyoto, Japon (1998).
- [26] Estes, Richard D. The behavior guide to African mammals: including hoofed mammals, carnivores, primates. Univ of California Press. 2012.
- [27] Christie, Rich, and Iraj Dabbagchi. "IEEE 30 bus test case." Internet: www. ee. washington. edu/research/pstca/pf30/pg tca30bus. htm (1993).